Topic Page Samantha Minchey

Topic	Website Layout Design		
Why is it important?	It is the first skills that web designers learn		
	Fundamentals that every designer should follow		
What is page layout	How the elements are arranged for the user when on the website		
Most important aspects for website/graphic design	Visual hierarchy		
What makes a good page layout design	Clear message shown without distractions		
Where to start?	Figure out what your target audience is? Know your reasons why		
Target Audience	Understanding web users are impatient and what instant Don't make the users have to think		
The 8 rules to follow/Keep in mind	The Rule of Third Grids Visual Hierarchy Balance Users Attention White Space Flow Consistency		

Summary:

Knowing and understanding the basic key fundamentals to designing a layout whether for web or graphic design are very important. If you understand the basics, it will help make you a better and master designer; as well as makes your design/layout successful. But before you can start the design you must answer what I think is to be the most important question, "Who is my Target Audience?". This will help determine the direction of your design and how to make it the most successful with the users. The

Topic Page Samantha Minchey

users are the ones who determine how successful your page is due to the experience they had while visiting your page. So, if you understand the basics to a good layout and plan accordingly, designing the web page shouldn't seem overly complicated. Just keep in mind how to place elements and maintain the interest of the user, while keeping a balanced visual

Sources:

https://wpamelia.com/layout-design/

https://www.smashingmagazine.com/2008/01/10-principles-of-effective-web-design/

https://blog.hubspot.com/blog/tabid/6307/bid/30557/6-guidelines-for-exceptional-website-

design-and-usability.aspx

https://wpamelia.com/website-layouts/

My angle for the topic: Website Layout Design - Understanding why it is important as a designer to know the basics and what are the basic fundamental skills to remember/understand!

Here's how I plan to break up the information-

Key Points for Page:	
Why is it important and what is it?	
Most important aspects	
The 8 rules to follow/Keep in mind	
Conclusion (Maybe)	

Assets Needed: Images, Information/Content, Visual Examples



Content Summary

topic	Page Layout Fundamentals			
Data Type	Content Result			
User characteristics influence	 (What is needed for professional use) - Timeline (How it is meaningful to them) - Big, Clear <h1s> and <h2s></h2s></h1s> (Can it be used effectively) - Visual Examples 			
Data Type	Content Result			
User needs & goals influence	 (The key fundamental basics) – Grid, Tool Tip, Examples (How to incorporate above the standards) – Image Examples (Will it make their designs better) – short 			
Website Statements				
website goals	To help inform web designers what they should know while designing and why? And how it helps have successful designs in the future.			
website message	Good Layout = Good Design.			
Tone	Professional and Personal			



From the User Characteristics Survey determine:				
User Characteristics (behaviors)	Design Approach			
Big Picture. Adults require the big picture view of what they're learning. They need to know how the small parts fit into the larger landscape.	Have paragraph explaining the big view and how it will be broken down; (Broken Down – Headings)			
Present information in different ways	Content: Text and Visuals			
Like to curate information	Resources			
Like to practice/ Hands On	Examples			
User Characteristics (motivation)	Design Approach			
Frustrated if cannot find information	Good Headings, Introduction, Index			
Adult Learner: What's in it for me?	Benefits Content Block			
What Makes You Stay	Clean Simple Layout, Lots of visuals, Good Headings			

From your Topic Survey determine:				
Outcomes the User Wants	Design Approach			
Understanding page layout basics	Visuals, Cards, Text, and Clear Headings			
How this topic can help with what they struggle with as a web designer	Examples, Explanation, Benefits Content Block			
How can the basics make for better web design overall	Examples, Connecting, Timeline, Resources			



for the Web

To see examples of the fundamentals being used in current web pages

Gallery, Photo Cards/Grids, Tool Tips, Captions

TOPIC: Page Layout Basics

(Rules of Website Layout Design Every Web Designer Should Follow)



Creating the layout design for web pages is the first skill that web designers must learn to master and, although website design is always changing, there are a few fundamentals that every designer should adhere to.

This article, created by our team at Amelia, will cover eight basic rules of website layout design for both beginners and those who already have experience in this field.

2





MEURRY 31, 2008 - 299 common

10 Principles Of Good Website Design

desi
s beautiful visi
ilie to give ther
not writing
erence, he's
ng ... More
exis

QUICK SUMMARY — Usability and the utility, not the visual design, determine the success or failure of a web-site. Since the visiter of the page is the only person who clicks the mouse and therefore decides everything, user centric design has estabilished as a standard approach for successful and profit oriented web design. Her oil, if users can't use a feature, it might as well not exist.

14 min read

UX Design, Web Design,
Guidelines, Psychology,
Usability, UI

Share on livitter or Linkedin

USABILITY AND THE UTILITY, NOT THE VISUAL DESIGN, determine the success or failure of a website. Since the visitor of the page is the only person who clicks the mouse and therefore decides everything, user centric design has become a standard approach for successful and profit-oriented web design. After all, if users can't use a feature, it might as well not exist.

of
We aren't going to discuss the <u>design implementation</u> details (e.g. where the search box should be placed) as it has already been



3

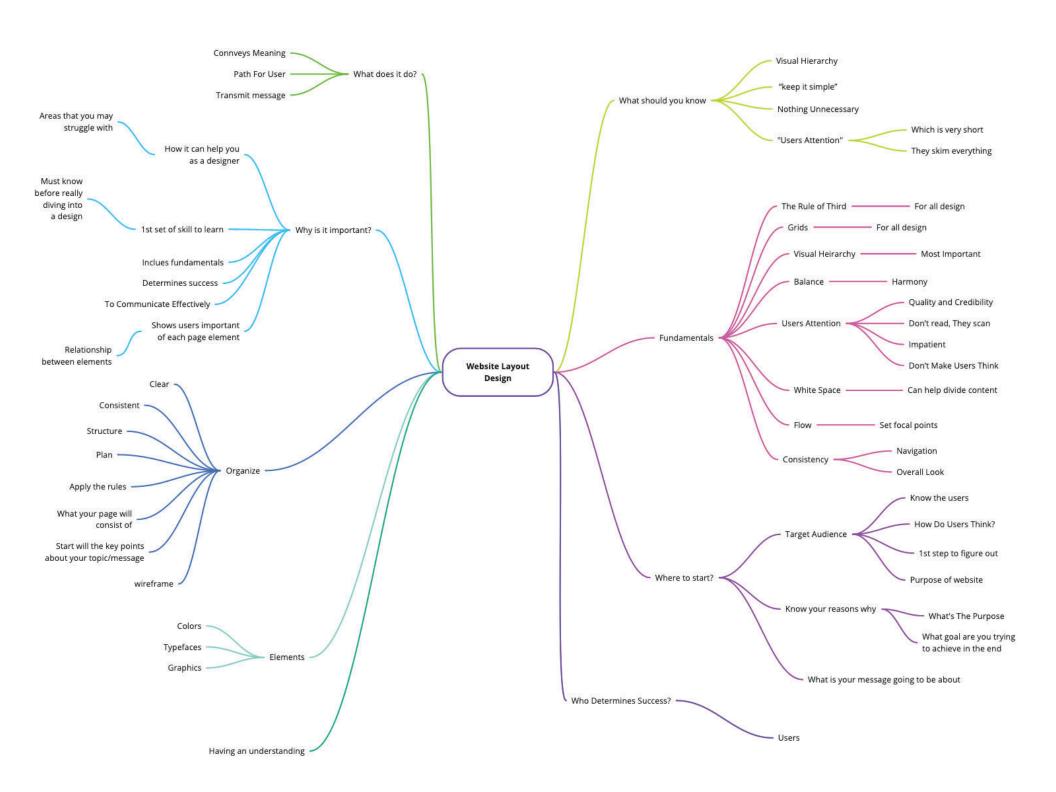
MARKETING | 10 MIN READ

8 Guidelines for Exceptional Web Design, Usability, and User Experience



r---181--1.L--1.. 11----1-- DI---- C..----£..I





Ideas and Supporting Details

Who	What To Know	Why	Beginning	Fundamentals	
All Designers	Layout Design	Helps Creates Successful Website	Target Audience	The 8 Skills/ Basics to know	Example
Web Designers	Page Layout Basics	Fundamental Skills	Reasons Why	What They Do	
Graphic Designers	Elements	Effective Communication			
	Content(Text) Visuals/Graphics Color				

Organizing Principle: Around User

These are the sections on the webpage main idea (h2) to the details (h3 and h4)




What are the fundamentals and who are they for?



Notes: They are really for

anyone as a layout designer

I Understand they are important, but what do I have to know?



Notes: The designers understand why they are important, just want a better knowledge of what they should know Where do I start? What Should I keep in mind?



Notes: Explain that in order to use the basics in their designers, they need to know where to begin and why How can this help with what I struggle with as a web designer?

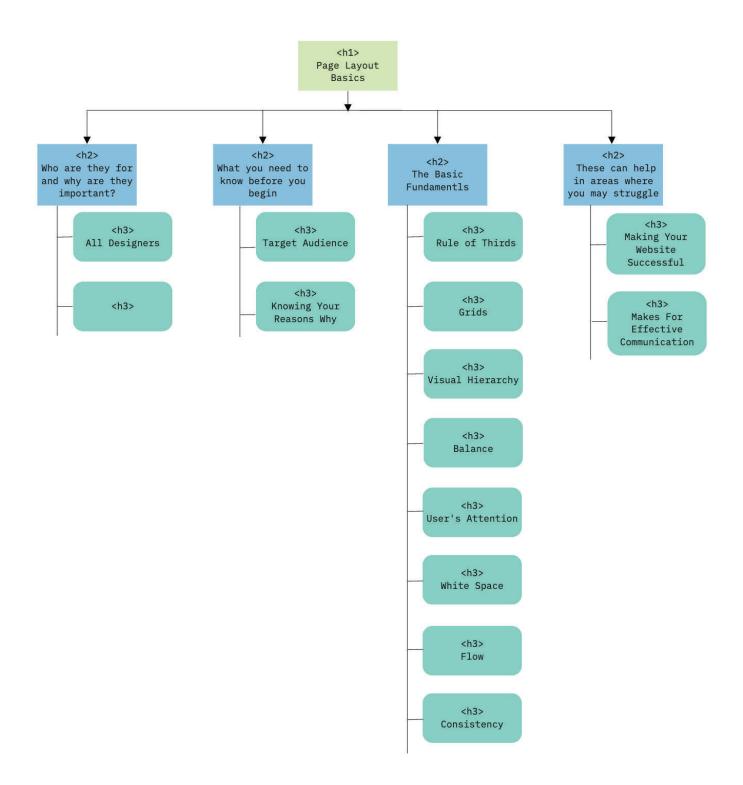


Notes: Each person wants to know how the basics will help the areas they struggle with for their overall design outcome What are the fundamental basics?



Notes: What are considered to be the fundamental basics, what role do they play, and examples of each

assets



topic page templates:

 $\underline{https://www.free-css.com/free-css-templates/page244/debut}$

https://www.free-css.com/free-css-templates/page240/newline

 $\underline{https://www.free-css.com/free-css-templates/page228/standout}$

https://www.free-css.com/free-css-templates/page239/surf-camp

https://www.free-css.com/free-css-templates/page224/magnum