

Alex Kelley - Host Discovery

Content and Layout ideas

Elements:

- Masonry Card grid with images
- MCC logo
- Micro UX on Cards to entice click-to-project
- Identity: mini tear sheet - logo and samples of work
- Button linked to planning documents: discovery, content table, style tile

Template Analysis

- Change: I want to change the blockiness of the project tiles: border-radius
- Keep: Low opacity overlay on hover with caption for projects
- Change: Disable lightbox and edit to be links to project files
- Change: Style of aside menu

What is the structure of the Navigation?

- Aside Menu: 1 nav link to process docs
- Main: tiles in masonry card grid with `_blank` links to project files and content

CSS animations:

- Cards: low-opacity color overlay with icon on hover
- Buttons in aside menu: Color-change to gold on hover

Style

- Color: “See the forest through the trees”: Transparent green, golden yellow
 - Texture: Natural, uplifting, Minimalist
 - Fonts: Montserrat
 - Assets: Project Files, MCC logo, inspiration links, template source
-

2) Content Table or Mind Map - Your Choice (realtime board)

| Content Item | Content Type |
|--|--|
| Course name | Display Typography |
| See the process button | Button with low opacity overlay hover |
| my statement | “Welcome to the land of host page” |
| my identity | Tear sheet .jpg in project box: _blank to tear sheet “Transformed by Alex Kelley” in footer |
| MCC Logo | Image in project box |
| Grid with images in a masonry style grid | Click to _blank new page containing project |
| Inspiration block | _blank to the awwwards.com |
| “Go forth and make your own host page” | _blank to colorlib.com |
| Footer in aside menu | Credit to colorlib |







3) Style Tile



MACA 2880: Design for the Web 3 Host Page

Style Tile
version:1

Possible Colors

| | |
|--|--|
|  RGB: (36, 216, 105) |  RGB: (237, 204, 85) |
|  RGB: (36, 180, 216) |  RGB: (36, 216, 105) |
|  RGB: (36, 216, 214) |  RGB: (216, 167, 36) |

Textures



This is an Example of a Header

Font: Montserrat

This is an Example of a Sub Head

Font: Name Montserrat

This is the page dedicated to showing the products of the lessons learned i
MACA Web 2880: Design for the Web 2019. It will be one page. It will contain
all presentable projects with some containing planning documents and
asset files. This is not a portfolio site, though there will be an identity section
to author the redesigned template.

Template name: Sneaky by Colorlib

Font: Name Montserrat

Adjectives

Light Minimalist Natural
Flow Smooth Friendly